

**MAS MPC Preview** 

17 July 2024

### MAS to maintain current S\$NEER settings

MAS policy decision will be announced no later than 31 July 2024. Core CPI remains sticky downward at 3.1%YoY and is expected to step down more discernibly in Q4-24. We expect MAS to maintain policy status quo again at the upcoming July MPC meeting as prevailing appreciating path of the S\$NEER policy band remains appropriate, given the core CPI profile. Recent observation shows S\$NEER appears to fluctuate in a range of 1.5%-1.9% above model-implied mid. On this note, S\$NEER strength may linger and only fade at some point this year when core inflation in Singapore start to ease in 4Q. Short-end SGD-USD rates differentials are likely to stay deeply negative amid a positive S\$NEER slope.

Christopher Wong FX and Rates Strategy ChristopherWong@ocbc.com

Frances Cheung, CFA FX and Rates Strategy FrancesCheung@ocbc.com

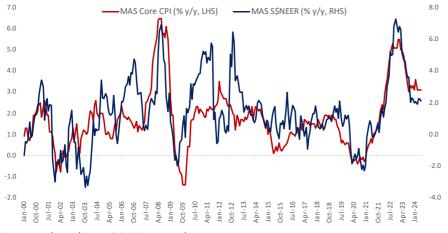
#### **Inflation Developments**

Core inflation came in at 3.1%YoY in May, staying at the same pace for the third straight month. There is no change to official 2024 core inflation forecast of 2.5-3.5%. MAS-MTI's view is for core inflation to stay on a gradual moderating trend over the rest of the year and step down more discernibly in Q4 2024, as import cost pressures continue to decline and tightness in the domestic labour market ease. They also highlighted 2-way risks to the inflation outlook. On the upside, "fresh geopolitical shocks, extreme weather conditions, and disruptions in transportation worldwide may cause global energy and food prices to rise, along with increased shipping costs". Additionally, "a stronger-than-expected labour market domestically could result in an increase in wage growth". On the downside, "if the global economy unexpectedly weakens, it could lead to a greater reduction in cost and price pressures".

#### **Our House View**

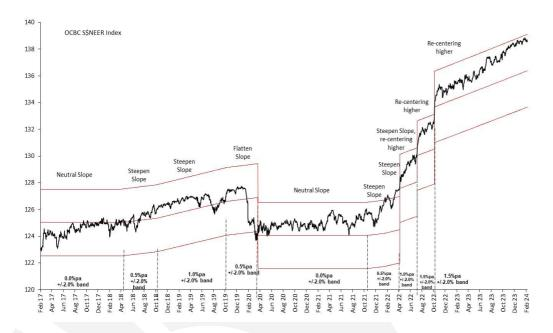
We expect MAS to maintain current policy settings – the slope, the midpoint and bandwidth, as prevailing appreciating path of the S\$NEER policy band remains appropriate. At this juncture, MAS may still choose to guard against upward inflation pressure despite mentioning risks on both sides.





#### Current policy stance remains appropriate; Room for Policy to Ease if Core CPI Decelerates

Source: Bloomberg, OCBC Research

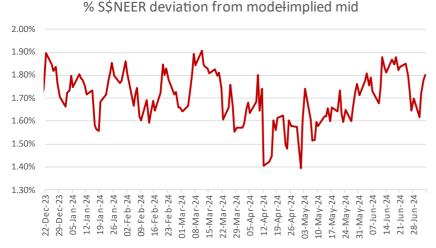


### S\$NEER Still Trading on the Strong Side of the Band

We estimated S\$NEER at ~1.87% above our model-implied mid. Recent observation shows S\$NEER appears to fluctuate in a range of 1.5%-1.9% above model-implied mid. On this note, S\$NEER strength may linger and only fade at some point this year when core inflation in Singapore start to ease in 4Q. Historically there is a positive correlation between the change in S\$NEER and MAS core inflation, i.e. to say if core inflation does ease materially, then there is no need for the S\$NEER policy to be so tight.



#### S\$NEER Continues to Fluctuate in the Range of +1.5% to +1.9% Above Our Model-Implied Mid



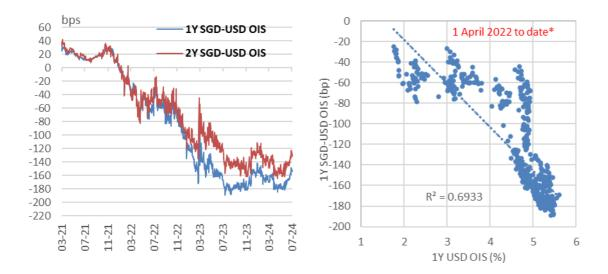
Source: OCBC Research

#### **Rates implications**

Before USD rates embark on a more sustained and rapid downtrend, a positive S\$NEER slope likely means short-end SGD-USD rates differentials will stay deeply negative – i.e. SGD rates to stay meaningfully below USD rates. A positive S\$NEER slope *per se* tends to exert a downward pressure on front-end SGD rates through the FX swap dynamics. That said, given S\$NEER is already elevated at 1.87% above our model-implied mid, additional downward pressure on SGD rates upon a status quo decision by MAS shall be minimum. We do not expect short-end SGD-USD rates differentials to narrow back materially, after the recent widening (as in becoming less negative).

SGD rates underperformed USD rates in the recent downward move. In either a rising or a falling rates environment SGD rates are likely to stay relatively more stable than USD rates. Our medium-term view remains for short-end SGD rates to underperform USD rates in a falling rates environment, thereby partially normalizing rates differentials. However, such SGD rates underperformance may be mild especially if MAS extends the current policy settings. On balance, we expect SGD rates to grind lower in a gradual manner over the remainder of the year on the back of our lower USD rate view, with front-end SGD OIS (3M up to 1Y) moving towards the 3.15-3.30% area.





#### Source: Bloomberg, OCBC Research

\*as of 12 July 2024

### A Recap of Recent Policy Action

The MAS has kept policy status quo since its last tightening in Oct 2022. Upcoming MAS decision is expected to be no later than 31 Jul 2024.

Dates	Policy Action			
	Slope	Band	Midpoint	Economic Considerations (Respective MAS policy statements)
14 Oct 21	v		-	MAS core inflation expected to rise to 1-2% for 2022 due to accumulating external and domestic core pressures
25 Jan 22*	٧		-	MAS revised its core inflation forecast upwards to 2-3% for 2022 due to higher inflation outlook
14 Apr 22	v		v	MAS revised its core inflation forecast higher at 2.5-3.5% for 2022 due to global inflationary pressures and tight domestic labour market
14 Jul 22*	-		v	MAS revised its core inflation forecast higher at 3-4% for 2022 due to elevated inflationary pressures
14 Oct 22	-		v	MAS Core Inflation should come in at 3.5–4.5% on average over the year, and CPI-All Items inflation at 5.5–6.5%
14 Apr 23	-		-	MAS Core Inflation is expected to average 3.5–4.5% over 2023, and CPI-All Items inflation to come in higher at 5.5–6.5%. imported inflation turning more negative and core inflation expected to ease materially by end-2023
13 Oct 23	-		-	MAS Core Inflation is projected to slow to an average of 2.5–3.5% for 2023 and is projected to broadly decline over the course of 2024.CPI-All Items inflation is projected to average between 3.0–4.0% in 2024
29 Jan 24	-		-	MAS Core Inflation is projected to slow to an average of 2.5–3.5% for 2024, unchanged from the October 2023 MPS. MAS Core Inflation is likely to remain elevated in the earlier part of the year, but should decline gradually and step down by Q4, before falling further next year. CPI-All Items inflation in 2024 is now forecast to be lower at 2.5–3.5%, down from the
12 Apr 24	-		-	previous range of 3–4% MAS Core Inflation is projected to slow to an average of 2.5–3.5% for 2024, unchanged from the January 2024 MPS.MAS Core Inflation is likely to remain elevated in the earlier part of the year but should stay on its broadly moderating path and step down in Q4, before falling further into 2025. For 2024 as a whole, both MAS Core Inflation and CPI-All Items inflation are projected to come in at an average of 2.5–3.5%, unchanged



### Macro Research

Selena Ling Head of Research & Strategy *lingssselena@ocbc.com* 

Herbert Wong Hong Kong & Taiwan Economist <u>herberthtwong@ocbc.com</u>

Jonathan Ng ASEAN Economist jonathanng4@ocbc.com

## **FX/Rates Strategy**

Frances Cheung, CFA Head of FX & Rates Strategy francescheung@ocbc.com

### **Credit Research**

Andrew Wong Head of Credit Research wongvkam@ocbc.com

Chin Meng Tee Credit Research Analyst mengteechin@ocbc.com Tommy Xie Dongming Head of Asia Macro Research <u>xied@ocbc.com</u>

Lavanya Venkateswaran Senior ASEAN Economist Iavanyavenkateswaran@ocbc.com

Ong Shu Yi ESG Analyst shuyiong1@ocbc.com

Christopher Wong FX Strategist christopherwong@ocbc.com

Ezien Hoo Credit Research Analyst ezienhoo@ocbc.com Keung Ching (Cindy) Hong Kong & Macau Economist <u>cindyckeung@ocbc.com</u>

Ahmad A Enver ASEAN Economist ahmad.enver@ocbc.com

Wong Hong Wei Credit Research Analyst wonghongwei@ocbc.com

This publication is solely for information purposes only and may not be published, circulated, reproduced or distributed in whole or in part to any other person without our prior written consent. This publication should not be construed as an offer or solicitation for the subscription, purchase or sale of the securities/instruments mentioned herein. Any forecast on the economy, stock market, bond market and economic trends of the markets provided is not necessarily indicative of the future or likely performance of the securities/instruments. Whilst the information contained herein has been compiled from sources believed to be reliable and we have taken all reasonable care to ensure that the information contained in this publication is not untrue or misleading at the time of publication, we cannot guarantee and we make no representation as to its accuracy or completeness, and you should not act on it without first independently verifying its contents. The securities/instruments mentioned in this publication may not be suitable for investment by all investors. Any opinion or estimate contained in this report is subject to change without notice. We have not given any consideration to and we have not made any investigation of the investment objectives, financial situation or particular needs of the recipient or any class of persons, and accordingly, no warranty whatsoever is given and no liability whatsoever is accepted for any loss arising whether directly or indirectly as a result of the recipient or any class of persons acting on such information or opinion or estimate. This publication may cover a wide range of topics ad is not intended to be a comprehensive study or to provide any recommendation or advice on personal investing or financial planning. Accordingly, they should not be relied on or treated as a substitute for specific advice concerning individual situations. Please seek advice from a financial adviser regarding the suitability of any investment product taking into account your specific investment objectives, financial situation or particular needs before you make a commitment to purchase the investment product. OCBC Bank, its related companies, their respective directors and/or employees (collectively "Related Persons") may or might have in the future interests in the investment products or the issuers mentioned herein. Such interests include effecting transactions in such investment products, and providing broking, investment banking and other financial services to such issuers. OCBC Bank and its Related Persons may also be related to, and receive fees from, providers of such investment products. This report is intended for your sole use and information. By accepting this report, you agree that you shall not share, communicate, distribute, deliver a copy of or otherwise disclose in any way all or any part of this report or any information contained herein (such report, part thereof and information, "Relevant Materials") to any person or entity (including, without limitation, any overseas office, affiliate, parent entity, subsidiary entity or related entity) (any such person or entity, a "Relevant Entity") in breach of any law, rule, regulation, guidance or similar. In particular, you agree not to share, communicate, distribute, deliver or otherwise disclose any Relevant Materials to any Relevant Entity that is subject to the Markets in Financial Instruments Directive (2014/65/EU) ("MiFID") and the EU's Markets in Financial Instruments Regulation (600/2014) ("MiFIR") (together referred to as "MiFID II"), or any part thereof, as implemented in any jurisdiction. No member of the OCBC Group shall be liable or responsible for the compliance by you or any Relevant Entity with any law, rule, regulation, guidance or similar (including, without limitation, MiFID II, as implemented in any jurisdiction).

Co.Reg.no.: 193200032W